



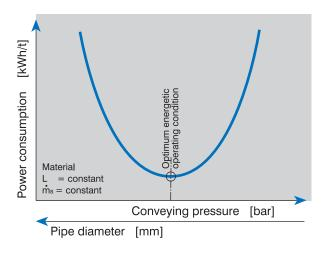
### **Claudius Peters**

#### About us

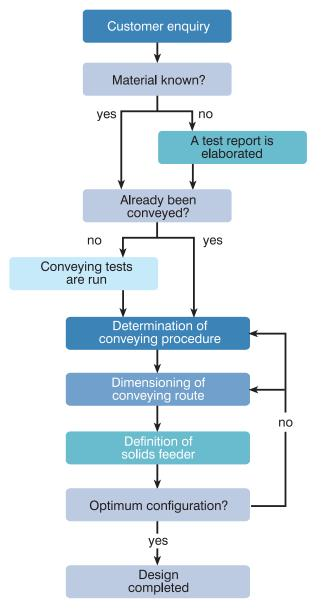
Claudius Peters Projects GmbH, Germany and Claudius Peters Technologies SAS, France are part of the Technologies Division of Claudius Peters Group GmbH, headquartered in Buxtehude, near Hamburg, offering technologies in the field of materials handling and processing and providing turnkey or semi-turnkey systems to a wide range of industries. Claudius Peters Group GmbH is a wholly owned subsidiary of Langley Holdings plc, a privately controlled UK engineering group, with regional offices in the Americas, Europe, China and the Far East.

Claudius Peters is one of the world's leading suppliers of pneumatic conveying systems. Our experience includes the handling of more than 13,000 different bulk solids, which we have analyzed to determine the appropriate conveying procedure. Claudius Peters can deliver the complete plant including examination of the bulk solids, selection of the conveying system and the surrounding auxiliary components. Erection and commissioning of all systems are provided by Claudius Peters.

It all starts with the material to be conveyed...



Claudius Peters can either analyze a material sample or work to the client's specification to design the necessary pneumatic equipment, including the bulk solid feeder, the air supply equipment, the conveying pipeline and the air/solid classifier. The flow diagram below shows our working procedure which is certified according to DIN EN ISO 9001.





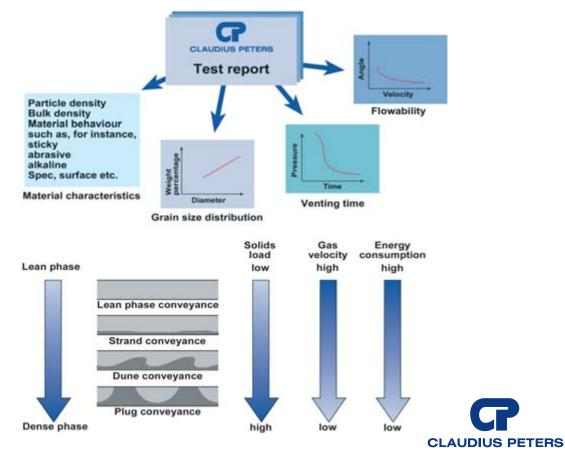
## An experienced partner in conveying technology

The Claudius Peters Technikum (Technical Center) offers clients the advantages of a laboratory for bulk solids and a test facility equipped with all types of conveying systems. Conveying lines up to 800m long with different pipe diameters are available. Our laboratory gives us the capability to design and supply systems which are optimally calculated with regards to process, cost and operating parameters.

In the Claudius Peters Technikum, different conveying procedures can be tested with any operating condition with regards to loads, gas velocities, conveying pressures and conveying distances. The wide range of tests, backed up by years of experience, allow us to design reliable conveying systems with minimal power consumption.



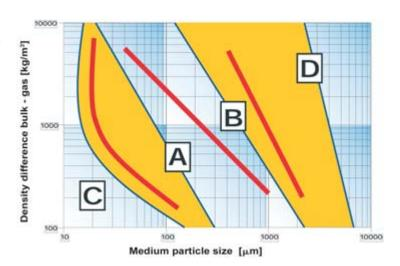
Each material examined in our laboratory is documented in a test report. The materials are measured for deaeration time, density, humidity, wall friction angle, etc. The data is supported by EDP and is used for the optimum design of the plant.



## **Determination of the conveying process**

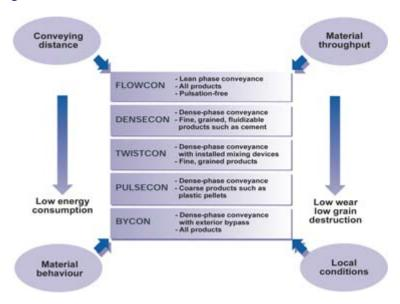
The product characteristics analyzed from the bulk material samples are used for the configuration of the plant. The plant typically consists of a bulk solids feeder, pressure generator, conveying pipe and a separator. For example, we classify the bulk solids according to the Geldart diagram. The materials which can easily be conveyed in a dense phase mode are located in the yellow areas. The results of the bulk solids test, the conveying tests and the basic conveyance data from the customer ensure that the appropriate conveying procedure is selected. Once the most suitable procedure has been determined, the plant can be optimally designed at an efficient and acceptable

consumption of power. Depending on the required task and the bulk solids behaviour, one of the Claudius Peters conveying modes is selected with our bulk solids feeders.



Claudius Peters conveying systems range from FLOWCON, the conventional flow conveyance for feeding coal burners, to BYCON, a bypass conveyance with exterior additional air injection for reduced wear and minimal energy consumption.

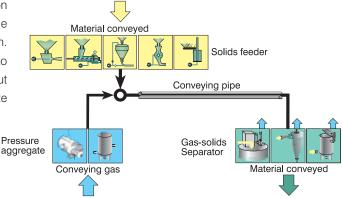
#### Five proven conveying modes for bulk solids





## Or the question of "how"

Claudius Peters delivers positive pressure and suction conveying systems. The illustration shows the principle structure of a positive pressure vessel conveying system. This system introduces defined quantities of bulk solids into the conveyor pipe against the conveying pressure without air leakage losses. Claudius Peters offers the complete range of suitable feeder types.



#### Types of Feeder for plant configuration

The variety of possible feeders with their standardized range of applications is indicated in the chart below. Other solutions for the ranges not included in the chart, can also be supplied.

		Pressure vessel	X-Pump	Airlift	Blow-through feeder	Jet feeder
		All non-adhesive materials	Wide particle size distribution with fine shares	Fluidisable materials	Coarse and fine materials low abrasion	All materials
	Max. throughput [t/h]	150 (single) 300 (twin)	400	900	60	6
	Max. conveying distance [ m ]	3500	1500	120 vertical	250	75
	Max. pressure difference in conveyor pipe [ bar ]	6	2,5	0,6	1	0,2



## **Type 1 - Claudius Peters Pressure Vessel Conveyor**

# For a better understanding of the concept:

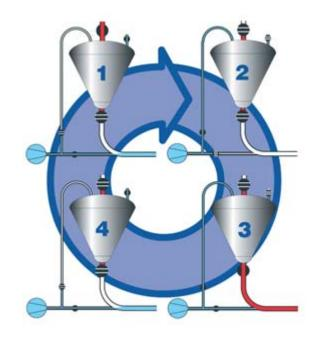
What are the main features characterizing pressure vessel conveying? What transport applications should require this type of conveying system?

- High availability
- Low maintenance requirements
- Partial load operation
- Suitable for dense phase conveyance
- · Appropriate for all types of bulk solids
- Available sizes up to 50m<sup>3</sup>.
- Conveying distances up to 3500m
- Conveying pressures up to 30bar
- Systems with top or bottom discharge



# The principle of the pressure vessel conveyance at a glance:

- 1. Filling
- 2. Pressurizing
- 3. Conveying
- 4. Venting





## For long distances and high throughputs

#### Solids can be conveyed by single, twin or doublestorey vessels to suit the requirements

#### Single pressure vessel conveyance

- Batch conveyance
- Maximum Capacity 150t/h
- Fully automatic
- Simple, low costs

#### Twin pressure vessel conveyance

- Quasi-continuous conveyance
- Maximum Capacity 300t/h
- Fully automatic
- 50% reserve in case of vessel failure

#### Double-storey vessel conveyance

- Continuous conveyance
- Maximum Capacity 150t/h
- Fully automatic

#### Special applications

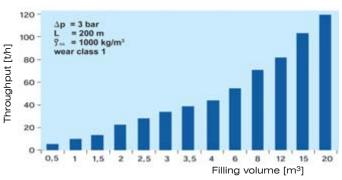
In addition to conveying vessels, Claudius Peters also offers injection vessels. These vessels are designed for injecting substances against high counter pressures. The injection vessels can be provided with distribution devices within the conveying pipe to divide the material flow accordingly such as feeding coal into a blast funace at various points.

## Design parameters for defining this type of application

- Standard sizes: 0.2 to 20m³
- Customized sizes to 35m<sup>3</sup> are in operation
- Throughputs to 300t/h are presently operating
- Distances to 3500m
- Customized solutions
- Modern control techniques with valves suiting the specific bulks



# Throughput for single pressure vessel (for example cement)





## Type 2 - Claudius Peters X-Pump

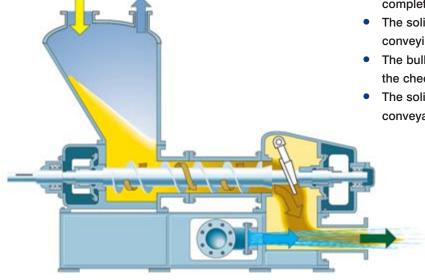
Conveyance with the Claudius Peters X-Pump is one of the most successful systems developed by Claudius Peters. As one of the core components of our product range, the Claudius Peters X-Pump has been operating reliably for clients all over the world for many years

- Continuous conveyance
- Suitable for dense phase conveyance
- High availability
- Low maintenance
- Partial load operation possible
- Fine particle bulk solids possible
- Conveying volumes to 640m³
- Conveying distances to 1500m
- Low construction height
- Pressure and shock resistant design
- Pulsation free conveyance



#### Conveyance with the Claudius Peters X-Pump

- The bulk solids are fed into the pump surge bin to be deaerated
- The pump surge bin is not an intermediate bin
- The rotating screw compresses the bulk solids to a plug at the end of the screw. The screw is completely filled with the solids
- The solids in the plug and the screw seal off the conveying pressure
- The bulk solids pressure builds up and forces open the check flap
- The solids are fed into the conveying air stream and conveyance begins

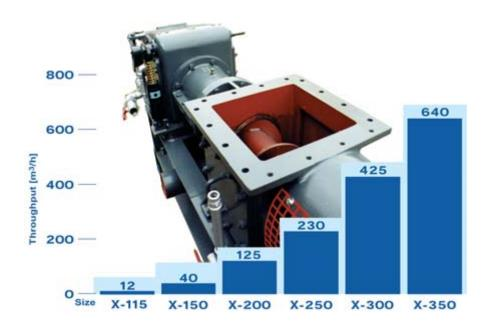




### Versatile and flexible

The Claudius Peters X-Pump is the optimum solids feeder for a wide range of applications, including silos, preheaters and pre-calciners, ship loaders and many more. The Claudius Peters X-Pump capability is outstanding.

For example, 400t/h cement can be conveyed distances of up to 1500m. Additionally, the geometry of the screw is adjusted to accommodate the specific bulk solids requirements.



#### Examples for applications:

- Feeding of silo
- Injection of pulverized coal
- Transport of filter dust
- Feeding of preheater
- Ship loading and unloading

#### Capacity ranges:

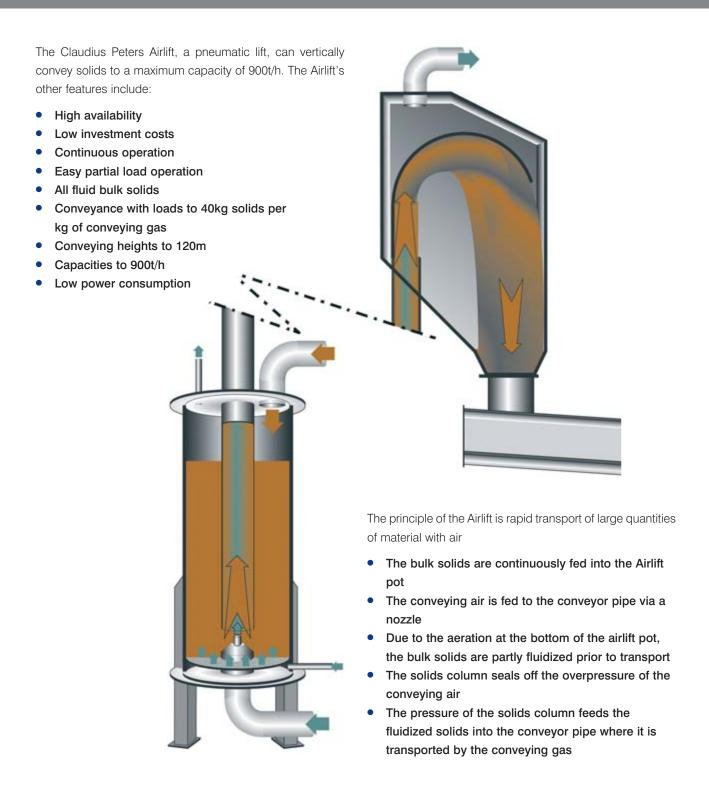
- Conveying capacities to 400t/h cement equivalent to 640m³/h
- Conveying pressures to 3.0bar gauge
- Conveying distances to 1500m
- Loads to 100kg solids per kg conveying gas

#### Special features:

- Variable arrangement of the pump outlet
- Different screw geometries and end flights
- End flights can be replaced separately
- Easy assembly, wear parts can be replaced with minimal dismantling
- Screw supported at both ends of the shaft
- Individual screw geometry for each bulk solid
- Check flap with integrated damper
- Pulsation free conveyance



## **Type 3 - Claudius Peters Airlift**





## Pneumatic lift with high capacity

The Claudius Peters Airlift transports material vertically to cyclone preheaters or storage silos. With throughputs to 900t/h, the Airlift is an efficient high capacity conveying method. The Claudius Peters Airlift has a specialized design called "dosification" (DOSCON) that has a variety of applications.

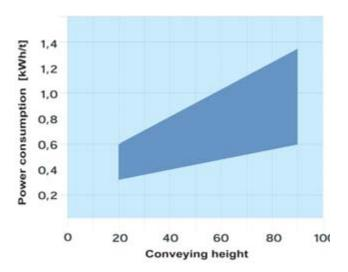
#### **Examples for applications**

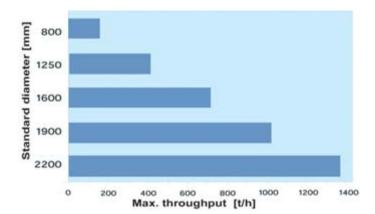
- Feeding of heat exchangers
- Standby system for mechanical preheater feeding such as bucket elevators
- Silo feeding
- Pulsation free, precise dosing (system: DOSCON)
- All types of vertical transports

#### Performance range

- Throughputs of 10 to 900t/h
- Conveying heights up to 120m
- Bottom aeration
- Bottom cone for coarse bulk solids
- Several feed points using two-way gates in the conveyor pipe
- Bulk solids and conveying gas can be separated by the Claudius Peters expansion vessel

## Power consumption and throughputs of Claudius Peters Airlift








## **Type 4 - Claudius Peters Blow Feeder**


Bulk solids with difficult flow behaviours can be handled with our feeding and conveyance unit. The Claudius Peters Blow Feeder offers interesting features for all conveying procedures requiring more than only throughput and conveying distance specification.

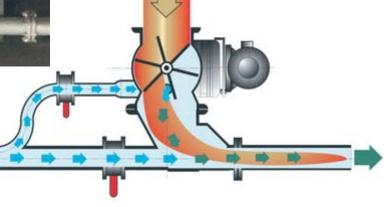
- High availability
- Compact design
- Partial load operation if required
- · Closed, dust free system
- Pulsation free
- Throughputs to 100m<sup>3</sup>/h
- Continuous conveyance
- Conveying distances to 250m
- Fine grained and coarse grained bulk solids, low abrasivity

The feeding roller, blow pan, and conveyor pipe are the necessary equipment for the conveying process of the blow feeder:



- The bulk solid drops into a rotating feeding chamber
- Through lateral air connections, the solid is blown out of the lower chamber
- The bulk solid drops into the blow pan
- The conveying air picks up the bulk solid and transports it within the conveyor pipe







Not all types of applications demand high throughputs. When average performance values are required at optimum cost efficiency rates, Claudius Peters recommends a blow feeder. This feeder has typical volume throughputs of 20-30m³/h with a maximum of 100m³/h. Specifications requiring this design are intermediate transports applications and filter dust return.

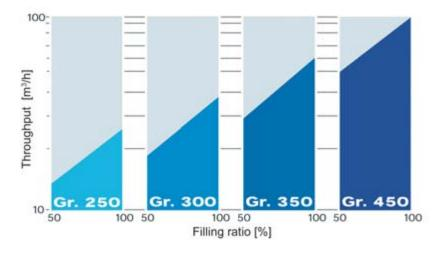
#### **Examples for applications**


- Silo feeding
- Intermediate transports
- Material return, i.e., bag discharge to the packer prebin
- Filter dust return
- Average throughputs at optimum cost efficiency rates

#### Capacity ranges

- Throughputs to 100m³/h
- Conveying distances to 250m
- Conveying pressures to 0.4bar gauge or up to 1.0 bar gauge for only slightly abrasive bulk solids

#### **Blow Feeder capacities**







## **Type 5 - Claudius Peters Jet Feeder**


The Claudius Peters Jet Feeder is the most compact of the five feeder types available. This feeder offers important advantages for the specific applications.

- Continuous operation
- High operational safety
- Long life times
- Low investment costs
- High solids temperature capability
- Partial load operation without modification of the conveying air flow
- Lean phase conveyance
- All bulk solids
- Closed dust free system
- Simple and space saving construction
- · No movable parts in the solids flow
- Throughputs up to 6t/h
- Conveying pressures to 0.2bar gauge
- · Loads to maximum of 6kg/kg



# Jet feeding is the conversion of static pressure into kinetic energy

- Bulk solids feeding directly from the prebin or through a rotary feeder
- Within the nozzle, the static pressure of the conveying gas is converted into kinetic energy
- The conveying gas draws the bulk solids into the mixing chamber
- Within the connected diffuser, the kinetic energy of the blended air and solids is reconverted into static pressure





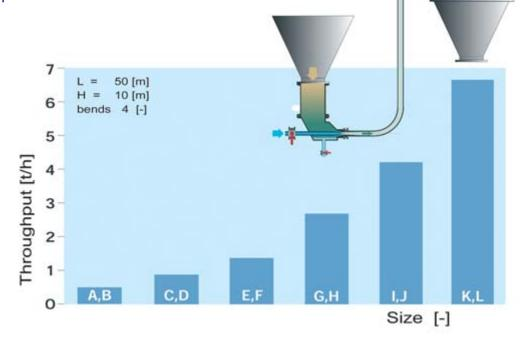
## The ideal feeder for low conveying capacities

The Claudius Peters Jet Feeder is the best design for low solid mass flows, adapting to different operating conditions. The operating conditions determine the size and the type of the nozzle. The variants with and without an aerated bottom and the corresponding diameter of the transport pipeline, provide a reliable conveying method.

#### **Examples for applications**

- Silo feeding with minimized bulks solids flows
- Material return to a packing machine
- Filter dust return
- Economic operation with minimized bulk solids flows
- Conveyance of hot fly ash

#### Throughputs of Claudius Peters Jet Feeders





- Jet Feeders with and without an aerated bottom
- Jet Feeders with connected pipe diameters of DN 65 to DN 150
- Optimum adjustment to the operating conditions with different sizes and designs



CALCINING | COOLING | DISPATCH
DOSING | DRY BLENDING | DRYING
GRINDING | PACKING
PNEUMATIC CONVEYING
PULVERIZED FUEL SUPPLY
SILO SYSTEMS
STOCKYARD SYSTEMS
ALUMINA HANDLING SYSTEMS
MARINE POWDER HANDLING
TURNKEY PROJECTS



#### We know how

#### HEADQUARTERS

#### **Claudius Peters Projects GmbH**

Schanzenstraße 40

D-21614 Buxtehude | Germany

Tel: +49 (0) 4161 706-0 Fax: +49 (0) 4161 706-270

projects@claudiuspeters.com

#### **Claudius Peters Technologies SAS**

34 Avenue de Suisse |

F-68316 Illzach | France

Tel: +33 (0)3 89 31 33 00 Fax: +33 (0)3 89 61 95 25

technologiesSAS@claudiuspeters.com

#### Claudius Peters (do Brasil) Ltda.

Rua Coral | 71 - 3<sup>0</sup> andar | 09725-650 São Bernardo do Campo |

São Paulo | **Brasil**Tel: +55 (11) 4122-6080
Fax: +55 (11) 4122-6090
brasil@claudiuspeters.com

#### Claudius Peters (China) Ltd.

Unit A | 10/F | Two Chinachem Plaza | 68 Connaught Road Central |

#### Hong Kong

Tel: +852 2544 1848 Fax: +852 2854 0011 hongkong@claudiuspeters.com

Branch Office:
7/F | Office Block |
Hong Kong Macau Centre |
No. 2 Chaoyangmen Bei Da Jie |
Beijing 100027 | P. R. China
Tel: +86 10 6501 3831
Fax: +86 10 6501 3803

beijing@claudiuspeters.com

#### Claudius Peters (India) Pvt. Ltd.

Unit 408 | 4th Floor | Peninsula Plaza | A/16 Fun Republic Lane | Off Link Road | Andheri West | Mumbai 400 053 |

#### India

Tel: +91 (22) 2674 0045 india@claudiuspeters.com

#### Claudius Peters (Italiana) srl

Via Verdi 2 | I-24121 Bergamo |

#### Italy

Tel: +39 0 35 237 196 Fax: +39 0 35 237 785 italiana@claudiuspeters.com

#### Claudius Peters (România) S.R.L.

Str. Oituz Nr. 25C | et 2 | 550337 Sibiu |

#### România

Tel: +40 (0) 369 407 036 Fax: +40 (0) 369 407 038 romania@claudiuspeters.com

#### Claudius Peters (Asia Pacific) Pte. Ltd.

25 International Business Park | #04-13/14 German Centre |

**Singapore** 609916 T +65 6562 9100

F +65 6562 9109

E asiapacific@claudiuspeters.com

#### Claudius Peters (Ibérica) S.A.

Paseo de la Habana | 202 Bis Bj | E-28036 Madrid |

#### Spain

Tel: +34 91 413 36 16 Fax: +34 91 519 69 56 iberica@claudiuspeters.com

#### Claudius Peters (UK) Ltd.

Unit 10 | Thatcham Business Village | Colthrop Way | Thatcham | Berkshire | RG19 4LW | United Kingdom

Tel: +44 (0) 1635 872139 Fax: +44 (0) 1635 861659 uk@claudiuspeters.com

#### Claudius Peters (Americas) Inc.

445 West Bush Turnpike | Richardson | Texas 75080 | USA

Tel: +1 972 386 4451 Fax: +1 972 386 4496 usa@claudiuspeters.com



A Langley Holdings Company